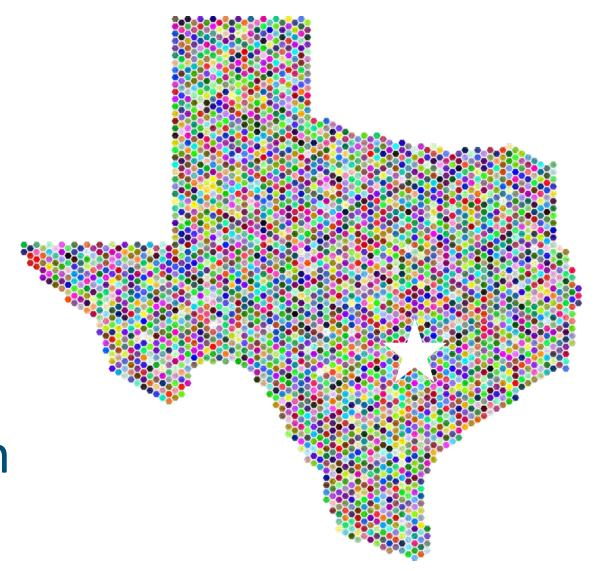
Take Charge Texas (TCT)
User Engagement Session

July 26th, 2023



Meet the Facilitators



DSHS/HHSC TEAM



Rachel Sanor THMP Director



Christine Salinas ADAP Manager



Holly Benavides TCT Help Desk Manager



Ramani Siddharthan TCT Help Desk



Nikki Fernandes Project Manager



Meeta Sharma Test Lead



Hunter Chernyha Team Lead/Scrum Master



Krishna Dixit Consultant/Discovery

Agenda

- 1 Introduction & Overview of Objectives
- 2 TCT Roadmap
- 3 System Overview: New TCT Features
- 4 Gathering Your Feedback
- Close Out & Next Steps

How to Ask Questions:

All lines are muted.

We will save time for your feedback & questions throughout the presentation. Please come off mute and ask questions at that time!

Poll Everywhere

Poll Everywhere

Please navigate to the following Poll Everywhere Link to respond to the following question:

If you are a **DSHS Staff member**, please use this link: PollEV.com/tctdshsstaff

If you are **not** a DSHS Staff member (agency workers, etc.), please use this link:

PollEV.com/tctnondshsstaff

What do you hope to learn through this session?



Today's Objectives

The objective of today's session is to provide an overview of new features implemented in the TCT system and gather your feedback to ensure the features we plan to implement in the future result in improved client service delivery and health outcomes for people with HIV in Texas.



SYSTEM AWARENESS

Provide this group with transparency surrounding the TCT roadmap & future system enhancements so that end-users gain direct knowledge of the features we have & plan to implement in TCT.

GATHER FEEDBACK

Gather your **feedback** and assess opportunities for **improvement** of the TCT system.

UPDATE TCT ROADMAP

Review the feedback received with leadership, **prioritize** the features, & update the TCT **Roadmap** accordingly.

TCT Roadmap



Project Plan: Successfully Completed Features

The graphic below represents the features & user stories our team has developed since initiation of Enhancements in January 2023.













Focused on RSR submission in TCT System, supporting multiple agencies as they submitted the annual report, in addition to establishing a new client creation process.

- Client Import into TCT & New Client Creation
- TCT Client Import Successful Creation
- TCT Client Import Failed Creation
- Adding EUCI Code as a Search Parameter
- Updating 'Sex at Birth' to an Editable Field

Focused on establishing the framework to initiate an automated client merge process, in addition to features for task board which provided a seamless workflow for TCT users.

- Identification of Potential Duplicates
- Client Merge Automation Rules
- UI Screen: Duplicate Client Report
- Inactivating 'Apply Now' for Linked Clients
- Updating Filters to Multi-Select Values
- Addition of THMP Subprograms
- Addition of Date Submitted Filters

Focused on establishing an automated client merge process which reduced the lengthy manual client merge process, updating Share Status capabilities, and enabling the privatization of Case Notes

- Client Merge Report
- Exception Messages for Failed Merges
- Client Merge Automation Rules
- Split CARE & THMP Services in 'Mv Needs'
- Adding New Case Note Categories
- Allowing for Private Case Notes
- Updating Share Status in Agency Portal
- Updating Task Board Permissions
- Edit THMP Subprograms

Focused on the creation of a drug regimen override process as well as other Pharmacy Portal enhancements, and the introduction of Standard Deduction process for determining THMP Eligibility

- Manage Approvals & Denials Of Client Regimen Overrides
- Add Pharmacy Information To Shipping Details
- Order Override Request
- Day Supply Limitations: Add Prescribed Drug & Worker Portal Order Screens
- Client Merge Report Agency Filter
- Drug Approval & Regimen Drop Date Details
- Submitting Client Regimen Overrides
- Separate Spouse / Partner / Common Law Relationships
- Standard Deduction Reference Table Management
- Standard Deduction THMP Adjusted Household FPL

Focused on the establishment of pharmacy site creation as well as pharmacy order creations. Provided additional features in maintaining client status activities

- Creation of Secondary Sites
- Assigning Secondary Sites to Clients
- Display Additional Client Results on Order Dashboard
- Open Order Enhancements
- Agency Assigned ID Numbers (AIDN)
- Prevent Updates to THMP Subprograms on Task Board from Updating Application History
- Addition of Emergency Screening Questionnaire Page to All Applications
- Update Permissions for Inactivating Clients
- Allow Access to Profiles of Inactive Clients

Focused on creating Pharmacy reports as well as notification letters for Pharmacy related updates on Client profiles.

Provides additional immunization report capabilities.

- Shingrix Vaccine Enhancements
- Exclude ADAP Clients on Hold From the Clients Coming Up For Renewal Report
- Update Client Letter Templates
- Monthly Pharmacy Orders Report
- Generating Letters by Client ID
- Update Letter Triggering Conditions
- Client/Pharmacy Update Letter Pharmacy Copy
- Client Order Count by Medication Report

7 | Copyright © 2023 Deloitte Development LLC. All rights reserved.

Project Plan: In Progress Features

The graphic below represents the features & user stories our team is currently consuming for Sprint 7.



Focused on providing enhancements to the Task Board process as well as Application Workflow to ensure Users are able to process / manage applications efficiently. Sprint 7 also provides Client Merge Master History page for Users to track client merge and client link related transactions.

- Update Hyperlink in Client Portal
- Expand Provider Agencies for Selection on Application Workflow
- Combine Household Details Questions on Clients' Relationship Pages
- Display Only Active Provider Agencies on Agency Selection Screen
- Display Master Client ID in Edit Client Profile Screen & Merge/Linking History
 - Update Mpox Language in TCT
 - Pharmacy Cover Letter Updates
 - Task Board Display Reason for Emergency Applications
 - Performing Bulk Edits on the Task Board: THMP Owner
 - Remove THMP Region from User Scope Assignment

Project Plan: Upcoming Features The user stories below indicate all Highest & High priority stories in the backlog.

*	Sprint 8 8/7 - 9/1		Sprint 9 9/4 - 9/29		Sprint 10 10/2 - 10/27	
	Agency Portal Client Pages	*	Application Workflow	•	Share Status	
*	Eligibility	*	Eligibility	•	Interfaces	
		*	Reports	•	New Client	
				•	Eligibility	
*	Sprint 11 10/30 - 11/24		Sprint 12 11/27 - 12/22		Sprint 13 1/2 - 1/26	
•	Agency Portal Client Pages	•	Reports	•	Reports	
♦	CARE Plans			*	Reports	
•	Contracts					
	Create & Manage Account				★ THMP	
	Client Search				Key ◆ CARE	
					General	

^{*}This project plan is subject to change as priorities may change.

Poll Everywhere

Poll Everywhere


Please navigate to the following Poll Everywhere Link to respond to the following question:

If you are a **DSHS Staff member**, please use this link: PollEV.com/tctdshsstaff

If you are **not** a DSHS Staff member (agency workers, etc.), please use this link:

PollEV.com/tctnondshsstaff

How beneficial are the upcoming **TCT System enhancements for your** role? Please click on the appropriate number to submit your answer.



System
Overview: New
TCT Features




Live Demonstration of TCT Features

TCT Features Video Presentation

- Sprint 6: Shingrix Vaccine Enhancements
- Sprint 6: Exclude ADAP Clients on Hold From the Clients Coming Up For Renewal Report
- Sprint 6: Generating Letters by Client ID
- Sprint 6: Updates to the Care Plan
- Sprint 6: Update Client Letter Templates & Update Letter Triggering Conditions
- Sprint 6: Client/Pharmacy Update Letter
 Pharmacy Copy
- Sprint 6: Monthly Pharmacy Orders Report
- Sprint 6: Client Order Count by Medication Report



Gathering Your Feedback



Poll Everywhere

Poll Everywhere

Please navigate to the following Poll Everywhere Link to respond to the following question:

If you are a **DSHS Staff member**, please use this link: PollEV.com/tctdshsstaff

If you are **not** a DSHS Staff member (agency workers, etc.), please use this link:

PollEV.com/tctnondshsstaff

What additional items would you like to see for these sessions?




How to Provide Feedback to TCT?

The **TakeChargeTexas Portal**, is a system with a goal to benefit all end users – providers, admins and clients. To achieve future growth and scale, we request you to provide your suggestions and feedback.

Our team always welcomes your feedback! Please feel free to reach out to **Charletha Joseph** at Charletha.Joseph@dshs.texas.gov.

Reasons to Provide Feedback TCT System will include enhancements that cater to your responsibilities! Your Clients will benefit with the Enhancements and Maintenance of the System!

Next Steps



Upcoming Activities

Please reach out Charletha for any questions related to this presentation.



Charletha Joseph Charletha.Joseph@dshs.texas.gov

Our team will **share this presentation** with this group following this session. Our team will host the **next TCT User Engagement session** on Thursday, August 24th.

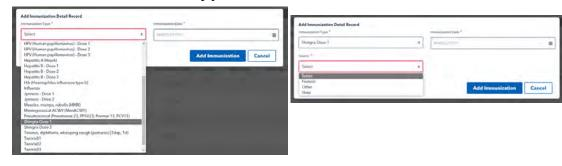
Thank You!

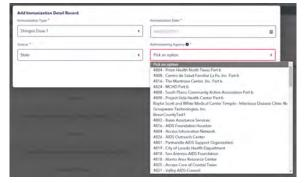
System
Overview: New
TCT Features



Shingrix Vaccine Enhancements

Zoster (shingles) value in the Immunization Type dropdown has been replaced with Shingrix Dose 1 and Shingrix Dose 2. Upon clicking on Shingrix Dose 1 or Shingrix 2, there will be a new mandatory field, titled 'Source'.



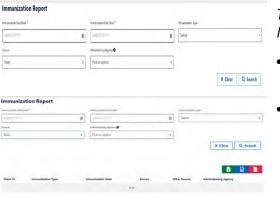


If State is selected for Source field, there would be a field titled 'Administering Agency' which will appear for User to populate.



The Administering Agency dropdown consists of all Active Provider Agencies within TCT System.

In the Reports tile, 'Monkeypox Report' has been updated to 'Immunization Report'.



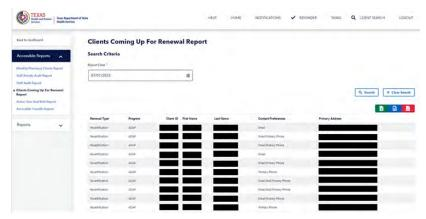
The following updates have been added on the Immunization Screen:

- Addition of optional field titled 'Administering Agency' if 'State' is selected for Source field
- Addition of Administering Agency column to the results table (this column will be only be populated when the Immunization Type is 'Shingrix Dose 1 or Shingrix Dose 2')

TCT Users will have the ability to gather more data on the Shingrix vaccine as service providers may receive doses in the upcoming months.

Exclude ADAP Clients On Hold from the Clients Coming Up for Renewal Report

The Clients Coming Up for Renewal Report, which is a scheduled report, will exclude active ADAP clients with a Recertification/Self-Attestation Hold (regardless of whether the hold was automatic or manual). The report will continue to display active clients currently approved for SPAP, TIAP or ADAP services, as long as an ADAP client is not on a Recertification/Self-Attestation Hold.

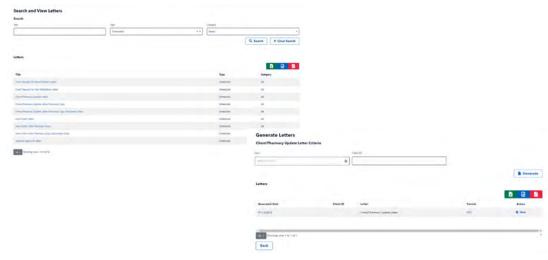


TCT Users will be able to view the Clients Coming Up for Renewal Report excluding ADAP clients with a Recertification/Self-Attestation hold. Therefore, clients who have not submitted an application requesting THMP services, will not receive a renewal application / notification.

Generating Letters by Client ID

The Letters tile provides search capability for the scheduled letters in the TCT Portal. Users can select the letter type of their preference. Users can search by the date and/or by the client ID which they looking to obtain the generated letters for.

When searching by Client ID, the Client ID column in the results table will be populated accordingly. When searching by Date, the Client ID column will remain blank, as letters may have been generated for multiple clients on that particular date.



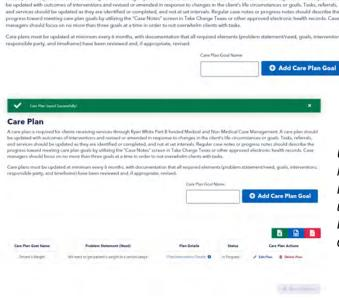
TCT users will be able to search for previously generated letters by Client ID, hence having the ability to re-print the letter if needed.

Care Plan

Feature Updates: Sprint 6

Update Care Services Treatment Plan Screen

Care Plan screen has tool tip to guide Users. Clicking on the Add Care Plan Goal will provide a pop-up to appear, whose status by default, will be In Progress.





Users can click on Plan Intervention Details hyperlink, under the Plan Details column, to add Interventions.



Clicking on Add Intervention will populate the Intervention pop-



and services should be updated as they are identified or completed, and not at set intervals. Regular case notes or progress notes should describe the progress toward meeting care plan goals by utilizing the "Case Notes" screen in Take Charge Texas or other approved electronic health records. Case

nagers should focus on no more than three goals at a time in order to not overwhelm clients with tasks.

Users have the ability to change the status of Goals with status of 'Complete' or 'No Longer Applicable' to 'In Progress', hence having more than 3 'In Progress' goals at a time. However, User will not be able to add a new Care Plan Goal if there are 3 'In Progress' Goals at one time.

TCT CARE Worker Users will be able to enter a treatment plan in the CARE Plans screen of Case tab in a client's profile, in accordance to the federal and state monitoring requirements for DSHS.

Update Letter Triggering Conditions

The Renewal Approval Letter will now include all THMP approved clients (ADAP, SPAP, or TIAP) who are not On Hold and have 'Mail' selected as their contact preference.

If multiple actions are occurring on a client's profile in one single day, the following hierarchy will be used to ensure only one letter prints for a client within a single day:

- 1. Client/Pharmacy Update Letter (previously named Client Update Letter)
- 2. New Client Letter (previously named Client Assignment Letter Client)
- 3. Renewal Approval Letter (previously named Client Approval (Acceptance) Letter)

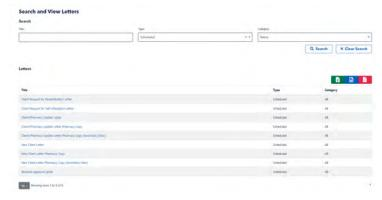
If multiple actions are occurring on a client's profile in one single day which would trigger multiple Client/Pharmacy Update Letters, then only the latest Client/Pharmacy Update Letter will be generated for that client.

TCT Portal will have updated triggering conditions for Client Letters, so multiple letters don't print for a client within a single day.

Update Client Letter Templates

The following letter templates have been updated in TCT:

- Client/Pharmacy Update Letter (Previously named Client Update Letter)
- New Client Letter (Previously named Client Assignment Letter Client)
- New Client Letter Pharmacy Copy (Previously named Client Assignment Letter Pharmacy)
- Renewal Approval Letter (Previously named Client Approval (Acceptance) Letter)



TCT users will be able to view updated templates for Client Update Letter, Client Assignment Letter Client, Client Assignment Letter Pharmacy, and Client Approval (Acceptance) Letter.

Client/Pharmacy Update Letter Pharmacy Copy

The Client/Pharmacy Update Letter Pharmacy Copy is a newly created scheduled letter which can be selected and utilized to search by either Date and/or Client ID. Users will also have the ability to export in a PDF format.






The Client/Pharmacy Update Letter Pharmacy Copy will have a DSHS Letterhead and a cover letter.

The cover letter of the Client/Pharmacy Update Letter Pharmacy Copy will display the address of the Pharmacy. The cover letter of the Client/Pharmacy Update Letter will display the address of the client.





The Client/Pharmacy Update Letter Pharmacy Copy will only be generated for Active, ADAP Approved clients that are not On Hold in the following scenarios:

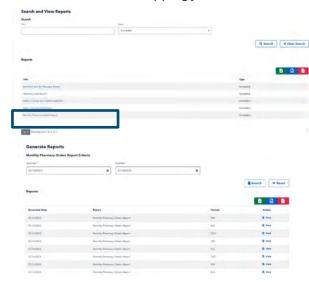
- When a client's drug regimen is updated (medication is added, or medication is dropped)
- When a client's assigned pharmacy is updated
 - Primary participating pharmacy is changed to a different primary participating pharmacy
 - Secondary site is changed to a different secondary site

If multiple actions are occurring on a client's profile in one single day which would trigger multiple Client/Pharmacy Update Pharmacy Copy Letters, then only the latest Client/Pharmacy Update Pharmacy Copy Letter will be generated for that client.

TCT Pharmacists will have the ability to receive an update letter when a change has been made to a client's assigned pharmacy or drug regimen so that they are aware of the updates.

Monthly Pharmacy Orders Report

Once on the Reports tile, filter out the Type by Scheduled to view the option of selecting Monthly Pharmacy Orders Report. HRAR Admins will have the ability to update the roles that have access to the Monthly Pharmacy Orders Report through the Role to Screen Mapping feature.



The report will be generated on a monthly basis, and will be available on the first of each month with data from the previous month. Users can search by the Pharmacy

Users will have the ability to export the results in the following formats: Excel, PDF or Word.

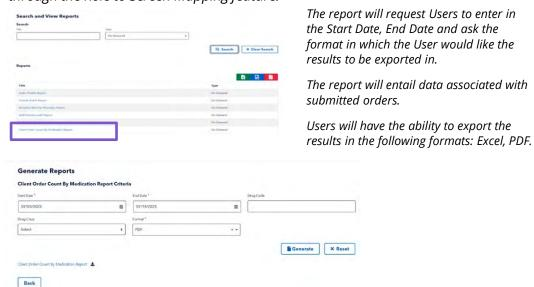
The report will request Users to enter in the Start Date and End Date to provide results.

For orders which have been transferred with a date that is after the first of the month (i.e., after this report is generated), the System will not update the previously generated report to reflect the order transfer.

DSHS HRAR Admin, ADAP DataManAdmin, and ADAP Order Processor can now view a report generated to monitor monthly pharmacy orders so that they can analyze the number of orders and total units ordered by pharmacies.

Client Order Count by Medication Report

Once on the Reports tile, filter out the Type by On Demand to view the option of selecting Client Order Count by Medication Report. HRAR Admins will have the ability to update the roles that have access to the Client Order Count by Medication Report through the Role to Screen Mapping feature.



DSHS HRAR Admin, ADAP DataManAdmin, and ADAP Order Processor can now view a report generated to monitor how many times a medication was ordered and how many clients it was ordered for.