

Texas Department of State Health Services

2024 DSHS Arbovirus Activity Report Week #49 (ending December 7, 2024) Report Date: December 10, 2024

Table 1. 2024 Arbovirus Activity Summary, Texas, Week 49

Arbovirus	Mosquito Pools	Avian	Veterinary	Sentinel Chicken	Human								
					Febrile Illness	Neurologic Illness	Severe Dengue	TOTAL (HUMAN)	Deaths	PVD ²			
California Serogroup ¹								0					
Chikungunya					20			20					
Dengue					117		7	124	1				
Eastern Equine Encephalitis			3					0					
St. Louis Encephalitis	8			1				0					
West Nile	3314	37	22	15	40	109		149	21	97			
Zika								1					
TOTAL REPORTS	3322	37	25	16	177	109	7	294	22	97			

¹California Serogroup includes California encephalitis, Jamestown Canyon, Keystone, La Crosse, snowshoe hare, and trivittatus viruses. ²PVD - Presumptive viremic blood donors are people who had no symptoms at the time of donating blood through a blood collection agency, but whose blood tested positive when screened for the presence of West Nile virus or Zika virus. Unless they meet the case reporting criteria, they are not counted as a case for official reporting purposes and are not included in the "Total (HUMAN)" column.

Note: Human mortality from arboviral conditions is aggregated and reported monthly once documentation has been received and verified.

For more detailed information about West Nile virus, including past weekly and annual reports, please visit <u>https://www.dshs.texas.gov/mosquito-borne-diseases/dshs-arbovirus-weekly-activity-reports</u>

For more detailed information about Zika, please visit http://www.texaszika.org/

Please note that arbovirus weekly reports are weekly snapshots of preliminary DSHS data and may change at any time due to quality assurance procedures. The final weekly report of each year is not complete data for the year and should not be used to draw conclusions regarding annual activity. Refer to our annual summary reports for finalized, complete data or contact <u>wnv@dshs.texas.gov</u> to request additional data or with any questions.

County	CHI	KV*	DE	NV**	ZIKV*				
County	М	Н	М	Н	М	Н	PVD		
Bexar		1		9					
Brazoria				1					
Cameron				3					
Collin		6		9					
Cooke				1					
Dallas		5		16					
Denton		1		7					
Ector				1					
El Paso				4					
Fort Bend		3		8					
Grayson				1					
Hays				2					
Hidalgo				3					
Kaufman				1					
Liberty				1					
Maverick				2					
McCulloch				1					
McMullen				1					
Mills				1					
Montgomery				6					
Nueces		1		4					
Parker				1					
Rains				1					
Robertson				1					
Smith				3					
Tarrant		1		8					
Taylor				1					
Titus				1					
Tom Green				2					

Table 2. 2024 Aedes-Associated Arbovirus Activity by County†, Week 49

Travis		1		18			
Val Verde				2			
Victoria				1			
Webb				1			
Williamson		1		2			
Total Number of Reports	0	20	0	124	0	1	0

M- mosquito H- human PVD- Presumptive viremic blood donors

CHIKV - Chikungunya Virus DENV - Dengue Virus

ZIKV - Zika Virus

*All reported cases are imported. **Includes case transmitted by mosquitoes in Texas: Cameron County (1)

CAL EEEV SLEV WNV County н Μ Н V SC SC Н V SC Μ Н Μ Μ Α WNF PVD‡ TOTAL WNND Angelina Armstrong Bell Bexar Bowie Brazoria Brazos Briscoe Brooks Burleson Cameron Clay Collin Comal Cooke Crosby Dallam Dallas Denton Eastland Ector El Paso Ellis Erath Floyd Fort Bend Galveston Grayson Grimes Guadalupe Hale Hardin Harris Haskell Hays Henderson Hidalgo Hood Hopkins Houston

Table 3. 2024 Other Arbovirus Activity by County[†], Week 49

Hunt										20							0
Jefferson										22						1	0
Jim Wells										19						1	0
Johnson		ĺ								82		1				2	0
Kaufman		ĺ								4						1	0
King										0	1						0
Kleberg										6							0
Leon										1							0
Lubbock							6			55		1			2	2	2
Lynn										0						1	0
Madison				1						0							0
Martin										0				1			1
McLennan										0		1		1	3	2	4
Midland										23				1		1	1
Moore										0						1	0
Montague										0				1			1
Montgomery										270				2	7	15	9
Nueces		ĺ								20						1	0
Orange										18						2	0
Parker										0					1		1
Potter										3							0
Randall										3		1				1	0
Red River										0		1					0
Rockwall										4							0
San Patricio										6							0
Smith										0	1						0
Tarrant										714		1		11	31	5	42
Taylor										1							0
Terry										0					1		1
Tom Green										0					1		1
Travis										101				3	1	4	4
Webb										8							0
Walker										0				1	1		2
Wichita										43					8	1	8
Williamson										75		1		2			2
Young										0					1		1
Total Number of Reports	0	0	0	3	0	0	8	1	0	3314	37	22	15	40	109	97	149

M - mosquito A-avian V-veterinary SC- sentinel chicken H- human WNF - West Nile Fever WNND - West Nile Neuroinvasive Disease

CAL - California Serogroup Viruses

EEEV - Eastern Equine Encephalitis Virus

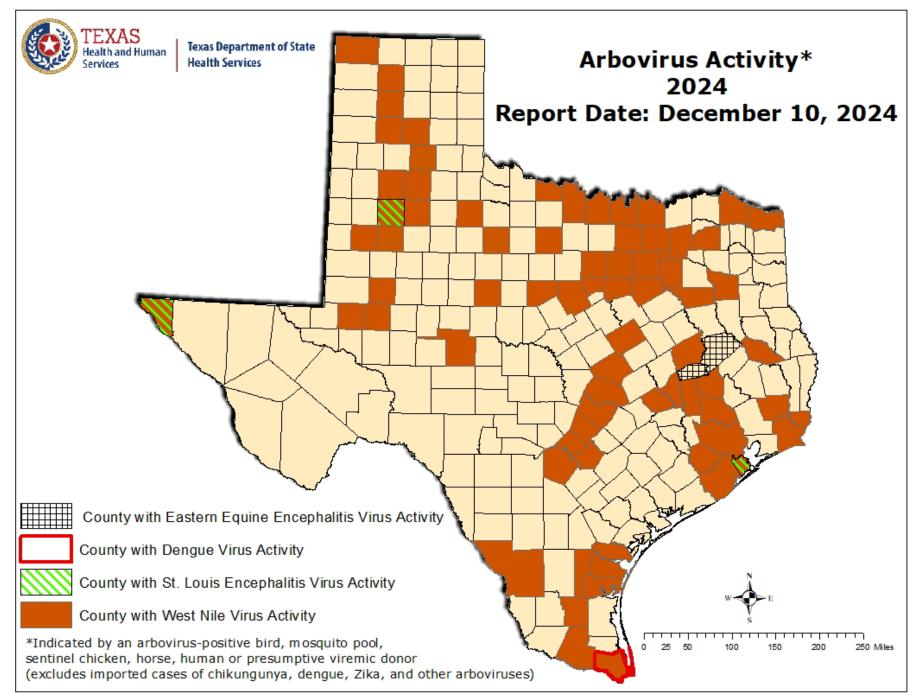
SLEV - St. Louis Encephalitis Virus

WNV - West Nile Virus

[†]County level data is not reported for conditions with <5 cases reported in a year.

‡PVDs are not included in the "Total" column.

Figure 1. Texas Counties Reporting Arbovirus Activity, Week 49



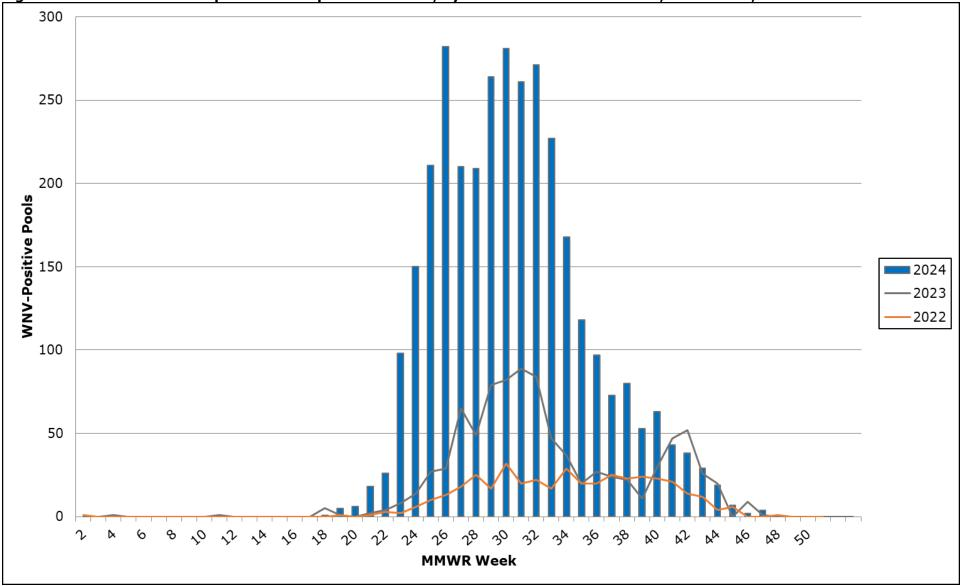


Figure 2. WNV-Positive Mosquito Pools Reported in Texas, by MMWR Week of Collection, 2022-2024, Week 49

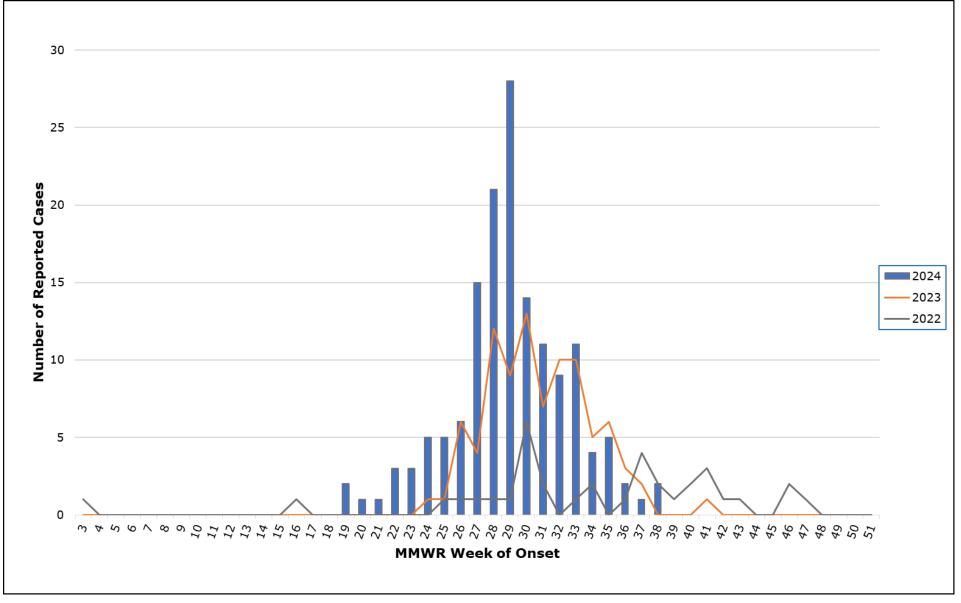


Figure 3. Human Cases of West Nile Virus Reported in Texas, by MMWR Week of Onset, 2022-2024, Week 49