

## Texas Department of State Health Services

#### 2024 DSHS Arbovirus Activity Report Week #48 (ending November 30, 2024) Report Date: December 3, 2024

#### Table 1. 2024 Arbovirus Activity Summary, Texas, Week 48

Arbovirus	Mosquito Pools	Avian			Human									
			Veterinary	Sentinel Chicken	Febrile Illness	Neurologic Illness	Severe Dengue	TOTAL (HUMAN)	Deaths	PVD <sup>2</sup>				
California Serogroup <sup>1</sup>								0						
Chikungunya					20			20						
Dengue					116		7	123	1					
Eastern Equine Encephalitis			3					0						
St. Louis Encephalitis	8			1				0						
West Nile	3314	37	19	15	40	101		141	21	95				
Zika								1						
TOTAL REPORTS	3322	37	22	16	176	101	7	285	22	95				

<sup>1</sup>California Serogroup includes California encephalitis, Jamestown Canyon, Keystone, La Crosse, snowshoe hare, and trivittatus viruses. <sup>2</sup>PVD - Presumptive viremic blood donors are people who had no symptoms at the time of donating blood through a blood collection agency, but whose blood tested positive when screened for the presence of West Nile virus or Zika virus. Unless they meet the case reporting criteria, they are not counted as a case for official reporting purposes and are not included in the "Total (HUMAN)" column.

Note: Human mortality from arboviral conditions is aggregated and reported monthly once documentation has been received and verified.

For more detailed information about West Nile virus, including past weekly and annual reports, please visit <u>https://www.dshs.texas.gov/mosquito-borne-diseases/dshs-arbovirus-weekly-activity-reports</u>

For more detailed information about Zika, please visit <a href="http://www.texaszika.org/">http://www.texaszika.org/</a>

Please note that arbovirus weekly reports are weekly snapshots of preliminary DSHS data and may change at any time due to quality assurance procedures. The final weekly report of each year is not complete data for the year and should not be used to draw conclusions regarding annual activity. Refer to our annual summary reports for finalized, complete data or contact <u>wnv@dshs.texas.gov</u> to request additional data or with any questions.

County	CHI	KV*	DE	NV**	ZIKV*				
County	М	Н	М	Н	М	Н	PVD		
Bexar		1		8					
Brazoria				1					
Cameron				3					
Collin		6		9					
Cooke				1					
Dallas		5		16					
Denton		1		7					
Ector				1					
El Paso				4					
Fort Bend		3		8					
Grayson				1					
Hays				2					
Hidalgo				3					
Kaufman				1					
Liberty				1					
Maverick				2					
McCulloch				1					
McMullen				1					
Mills				1					
Montgomery				6					
Nueces		1		4					
Parker				1					
Rains				1					
Robertson				1					
Smith				3					
Tarrant		1		8					
Taylor				1					
Titus				1					
Tom Green				2					

# Table 2. 2024 Aedes-Associated Arbovirus Activity by County+, Week 48

Travis		1		18			
Val Verde				2			
Victoria				1			
Webb				1			
Williamson		1		2			
Total Number of Reports	0	20	0	123	0	1	0

M- mosquito H- human PVD- Presumptive viremic blood donors

CHIKV - Chikungunya Virus DENV - Dengue Virus

ZIKV - Zika Virus

\*All reported cases are imported. \*\*Includes case transmitted by mosquitoes in Texas: Cameron County (1)

#### Table 3. 2024 Other Arbovirus Activity by County<sup>+</sup>, Week 48

	C/	AL	EEEV					SLEV		WNV								
County	NA		N.4				N.4	66		N.4	~	14	SC		ł	1		
	М	Н	М	V	SC	Н	М	SC	Н	Μ	A	V	SC	WNF	WNND	PVD‡	TOTAL	
Angelina										0					1		1	
Armstrong										0		1					0	
Bell										49					1		1	
Bexar										50				1	1	4	2	
Bowie										0					1		1	
Brazoria										7						2	0	
Brazos										27							0	
Briscoe										0		1					0	
Brooks										0		1					0	
Burleson										1							0	
Cameron										1				1			1	
Clay										0					1		1	
Collin										99					4	5	4	
Comal										0						1	0	
Cooke										8		1		1			1	
Crosby										1							0	
Dallam										0						1	0	
Dallas										699		1		5	8	6	13	
Denton										83				1	6	4	7	
Eastland										0		1					0	
Ector										0						1	0	
El Paso							2			4				1			1	
Ellis										48						2	0	
Erath										0		2					0	
Floyd										1							0	
Fort Bend										35					2		2	
Galveston								1		4			15			2	0	
Grayson										0		1					0	
Grimes										3							0	
Hale										1							0	
Hardin										0		1					0	
Harris										686	35	2		3	18	25	21	
Haskell										0		1					0	
Hays										9				2			2	
Henderson				1						0					1		1	
Hidalgo										0				2	1		3	
Hood										0					1	1	1	
Hopkins										0		1					0	
Houston				2						0							0	

Hunt										20							0
Jefferson										22						1	0
Jim Wells										19						1	0
Johnson		-								82		1				2	0
Kaufman	-	-								4						1	0
King		-								0	1						0
Kleberg		-								6							0
Leon	-									1							0
Lubbock							6			55		1			2	2	2
Lynn	-									0						1	0
Madison	-			1						0							0
Martin										0				1			1
McLennan										0		1		1	3	2	4
Midland										23				1		1	1
Moore										0						1	0
Montague										0				1			1
Montgomery										270				2	7	15	9
Nueces										20						1	0
Orange										18						2	0
Parker										0					1		1
Potter										3							0
Randall										3		1				1	0
Rockwall										4							0
San Patricio										6							0
Smith										0	1						0
Tarrant										714		1		11	29	5	40
Taylor										1							0
Terry										0					1		1
Tom Green										0					1		1
Travis										101				3	1	4	4
Webb										8							0
Walker										0				1	1		2
Wichita										43					8	1	8
Williamson										75				2			2
Young										0					1		1
Total Number of Reports	0	0	0	3	0	0	8	1	0	3314	37	19	15	40	101	95	141

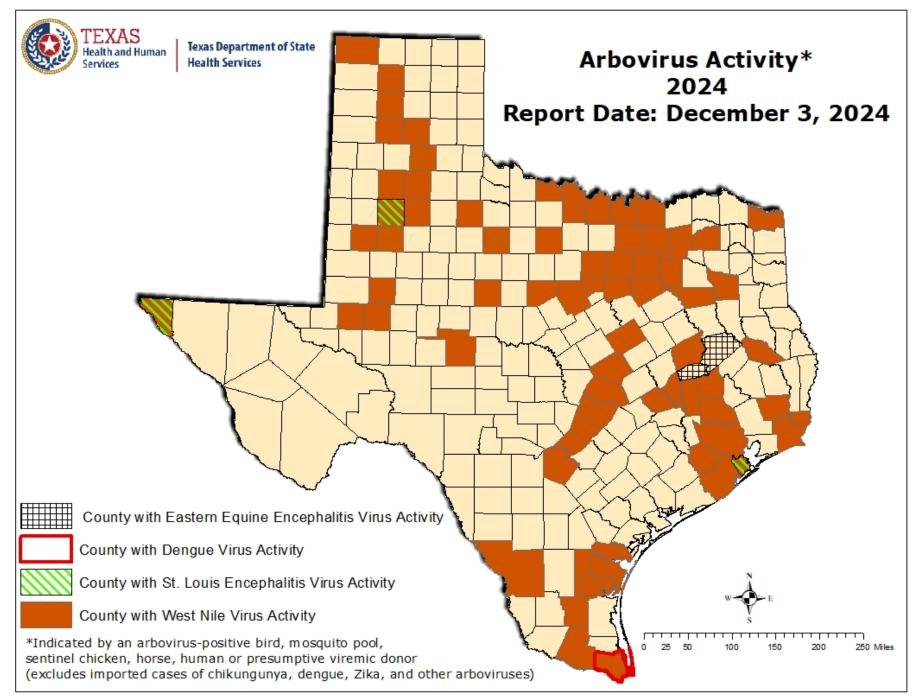
M - mosquito A-avian V-veterinary SC- sentinel chicken H- human WNF - West Nile Fever WNND - West Nile Neuroinvasive Disease CAL - California Serogroup Viruses

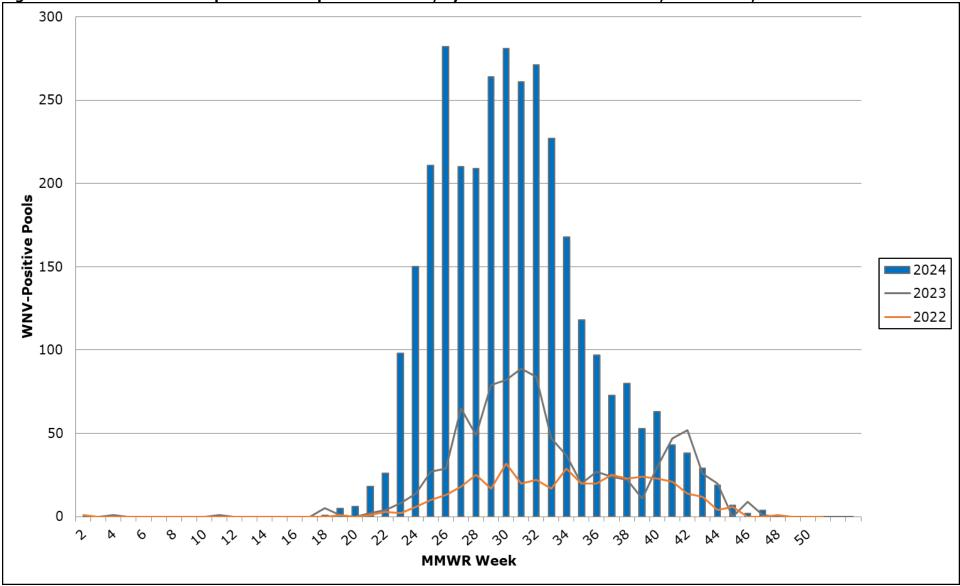
EEEV - Eastern Equine Encephalitis Virus SLEV - St. Louis Encephalitis Virus

WNV - West Nile Virus

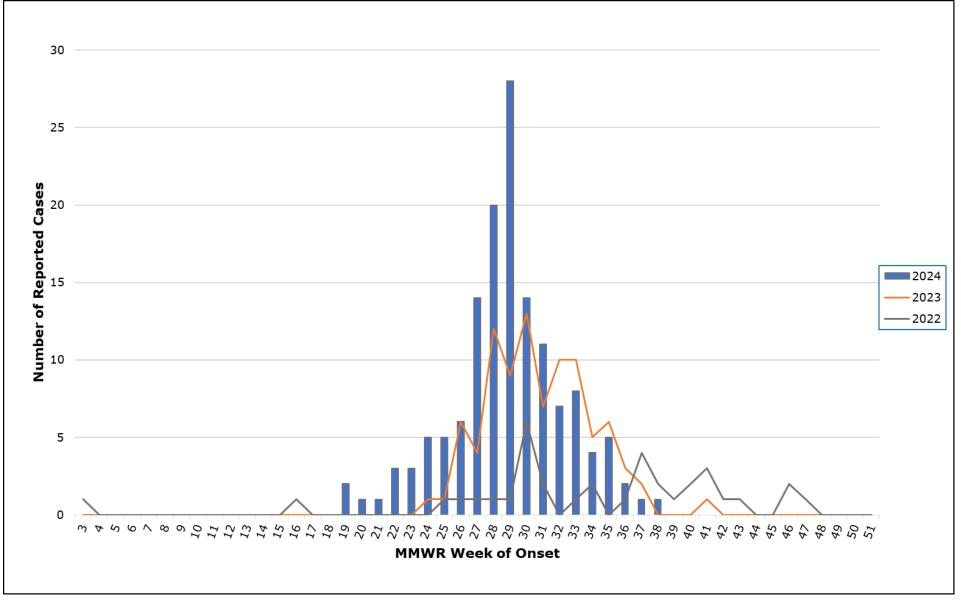
<sup>†</sup>County level data is not reported for conditions with <5 cases reported in a year. <sup>‡</sup>PVDs are not included in the "Total" column.

### Figure 1. Texas Counties Reporting Arbovirus Activity, Week 48





#### Figure 2. WNV-Positive Mosquito Pools Reported in Texas, by MMWR Week of Collection, 2022-2024, Week 48



#### Figure 3. Human Cases of West Nile Virus Reported in Texas, by MMWR Week of Onset, 2022-2024, Week 48